## 1280G, 1285G

Vishay Foil Resistors

## Bulk Metal<sup>®</sup> Foil Technology Precision Trimming Potentiometers 3/4" Rectilinear, <u>± 5 ppm/°C</u> and <u>± 15 ppm/°C</u> TCR



# TABLE 1 - 1280G AND 1285G SERIES ELECTRICAL SPECIFICATIONS Resistance Tolerance Model 1280G 10 %<sup>1</sup>) Model 1285G 5 % %

Resistance Range	10 $\Omega$ to 20 k $\Omega$
TCR Model 1280G	± 15 ppm/°C (- 55 °C to + 25 °C) ± 15 ppm/°C (+ 25 °C to + 125 °C)
TCR Model 1285G <sup>3)</sup>	± 5 ppm/°C (- 55 °C to + 25 °C) ± 5 ppm/°C (+ 25 °C to + 125 °C)
Power	0.75 W at + 25 °C derated linearly to 0 W at + 125 °C (see Fig. 2)
Settability	0.05 % typical; 0.1 % maximum
Setting Stability	0.1 % typical; 0.5 % maximum, $\Delta SS$
Roll-on, Roll-off	0.25 % typical; 1.0 % maximum
Load Life Stability	0.5 % $\Delta R$ after 2000 h under full rated power at + 25 $^\circ C$
End Resistance	$2 \Omega$ maximum
C.R.V. <sup>2)</sup>	3 $\Omega$ typical; 10 $\Omega$ maximum
Frequency Characteristics	10 ns rise time at 1 $k\Omega$ to 100 MHz

#### Notes

- 1. 5 % available on special order
- 2. The 1280G can be screened for low noise, if required
- 3. For model 1285G 10  $\Omega$  and 20  $\Omega$  TCR is ± 10 ppm/°C
- 4. Panel mount available on special order

#### **TABLE 2 - STANDARD VALUE**

10 Ω, 20 Ω, 50 Ω, 100 Ω, 200 Ω, 500 Ω 1K, 2K, 5K, 10K, 20K

#### FEATURES

- Temperature coefficient of resistance (TCR): (- 55 °C to + 125 °C ref. at + 25 °C)
  - ± 15 ppm/°C (model 1280G);
- ± 5 ppm/°C (model 1285G)<sup>3)</sup>;
- through the wiper ± 50 ppm/°C
- Load life stability: 0.5 % maximum  $\Delta R$  under full rated power at + 25 °C for 2000 h
- Electrostatic discharge: above 25 000 V
- Settability: 0.05 % typical; 0.1 % maximum
- Setting stability: 0.1 % typical; 0.5 % maximum,  $\Delta SS$
- Power rating: 0.75 W at + 25 °C
- Resistance range: 10  $\Omega$  to 20 k $\Omega$
- Resistance tolerance:  $\pm$  10 %,  $\pm$  5 %
- Backlash: < 0.05 %
- Tap test: 0.05 % typical; 0.1 % maximum
- "O"-ring prevents ingress of fluids during any board cleaning operation

TABLE 3 - 1280G AND 1285G SERIES

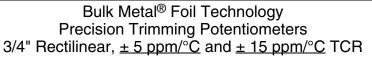
Termination: gold plated

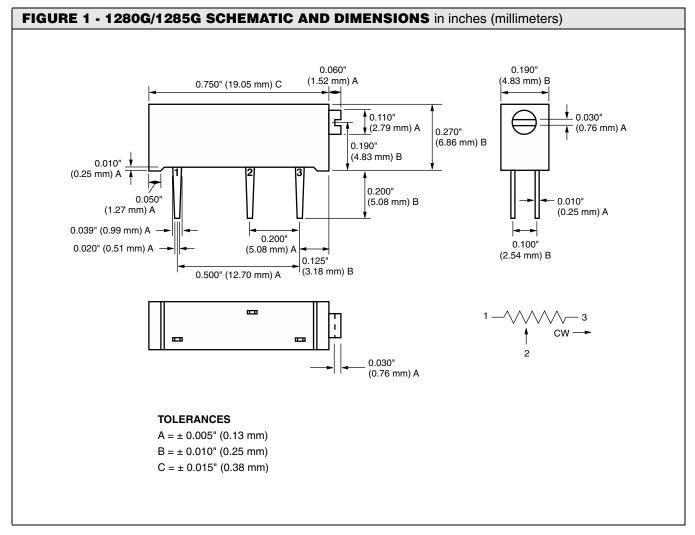
MECHANICAL SPECIFICATIONS	
Adjustment Turns	26 ± 2 turns
Backlash	< 0.05 %
Stops	clutch, wiper idles
Sealed	+ 85 °C water immersion
Torque	5 oz. in. maximum
Weight	1.5 grams maximum
Construction Case Material Lead Screw Wiper Rider Block Element Lead Material	Valox <sup>®</sup> Brass Precious metal brush Nylon Bulk Metal <sup>®</sup> Foil Gold plated phosphor bronze

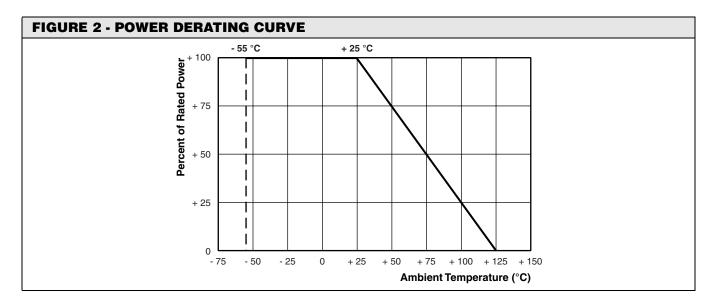


## 1280G, 1285G

### **Vishay Foil Resistors**







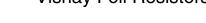


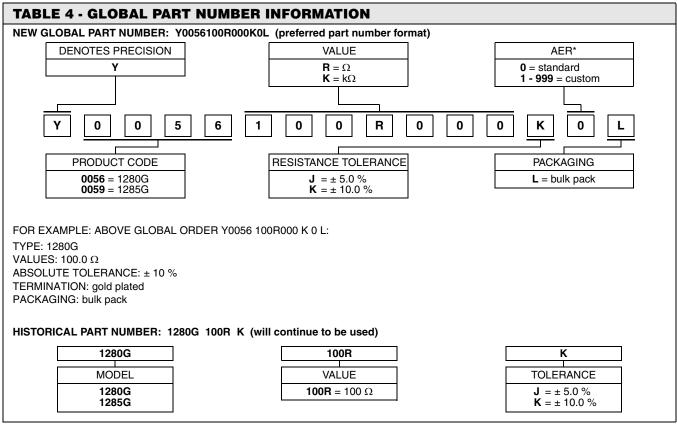
## 1280G, 1285G

**Vishay Foil Resistors** 

Bulk Metal<sup>®</sup> Foil Technology Precision Trimming Potentiometers

3/4" Rectilinear,  $\pm 5 \text{ ppm/°C}$  and  $\pm 15 \text{ ppm/°C}$  TCR





Note

\* For non-standard requests or additional values, please contact application engineering.



Vishay

## Disclaimer

All product specifications and data are subject to change without notice.

Vishay Intertechnology, Inc., its affiliates, agents, and employees, and all persons acting on its or their behalf (collectively, "Vishay"), disclaim any and all liability for any errors, inaccuracies or incompleteness contained herein or in any other disclosure relating to any product.

Vishay disclaims any and all liability arising out of the use or application of any product described herein or of any information provided herein to the maximum extent permitted by law. The product specifications do not expand or otherwise modify Vishay's terms and conditions of purchase, including but not limited to the warranty expressed therein, which apply to these products.

No license, express or implied, by estoppel or otherwise, to any intellectual property rights is granted by this document or by any conduct of Vishay.

The products shown herein are not designed for use in medical, life-saving, or life-sustaining applications unless otherwise expressly indicated. Customers using or selling Vishay products not expressly indicated for use in such applications do so entirely at their own risk and agree to fully indemnify Vishay for any damages arising or resulting from such use or sale. Please contact authorized Vishay personnel to obtain written terms and conditions regarding products designed for such applications.

Product names and markings noted herein may be trademarks of their respective owners.